The Very Hungry Caterpillar


FABRICS BY ERIC CARLE, LLC





Patio Stones Quilt Design:
Jean Ann Wright
Quilt Size: 64" x 80"
andoverfabrics.com







Patio Stones Quilt



Introducing Andover Fabrics new collection: The Very Hungry Caterpillar by Eric Carle, LLC Quilt designed by Jean Ann Wright

Fabric Requirements						
			Yardage	Fabric		
Fabric A	binding		5/8 yard	3474-M		
Fabric B	inner border		1½ yards	3476-Y		
Fabric C	outer bor	der	2 yards	5281-M		
5 "Solids"	blocks 3476-G	3476-P 34	½ yard ea. 77-B 3477-			
2 Fat 1/4's	blocks 7233-X	7237-XB	fat ¼ yd ea	a.		
12 Fat ½'s	blocks		fat 1/8 yard	ea.		
	3473-G	3475-B	3475-G	3475-Y		
	5282-M	5283-M	7232-X	7234-X		
	7235-X	7236-X	7237-XG	7237-XR		
Backing			5 yards	3472-M		

Quilt finishes 64" x 80" 48 Blocks: 8" x 8"

This scrappy twin-size quilt will make you smile as you choose the combinations of novelty print rectangles for the simple Split Snowball blocks. The prints are an homage to the beloved children's book first printed in 1969. Generations of children have delighted in the story of the caterpillar who eats and eats his way to becoming a butterfly.

Cutting Directions

Note: Read assembly directions before cutting patches. All measurements are cut sizes and include $\frac{1}{4}$ " seam allowances. A fat $\frac{1}{8}$ is a 9" x 20"-22" cut of fabric. A fat $\frac{1}{4}$ is an 18" x 20"-22" cut. Borders are cut the exact lengths required plus $\frac{1}{4}$ " seam allowances. WOF designates the width of fabric from selvedge to selvedge (approximately 42" wide).

Fabric A	Cut (8) strips	21/2" v W/OF	for hinding
rabric A	CULTOTSTIES	5 <i>2,4</i> 2 X VV()F	TOLDINGIUS

Fabric B	Cut (2) borders $2\frac{1}{2}$ " x $64\frac{1}{2}$ ", cut cro	esswise and pieced
----------	---	--------------------

Cut (2) borders 2½" x 52½", cut crosswise and pieced

Cut (192) squares $2^{1\!/\!2''}\,x\,2^{1\!/\!2''}$ for block corners

Fabric C Cut (2) borders $6\frac{1}{2}$ " x $68\frac{1}{2}$ ", cut lengthwise

Cut (2) borders $6\frac{1}{2}$ " x $64\frac{1}{2}$ ", cut lengthwise

5 "Solids" From each:

Cut (8-12) rectangles $4\frac{1}{2}$ " x $8\frac{1}{2}$ " (a total of 48)

2 Fat \frac{1}{4}'s Cut (6) squares $4\frac{1}{2}$ " x $4\frac{1}{2}$ " from each

12 Fat 1/8's From each:

Cut (1-4) rectangles $4\frac{1}{2}$ " x $8\frac{1}{2}$ " (a total of 36)

Backing Cut (2) panels 36" x 88", pieced to fit quilt top with

overlap on all sides

Making the Quilt

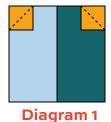
- 1. Refer to the Quilt Diagram and quilt photograph for fabric combinations. Join a Fat ¼ or a Fat ¼ rectangle and a "solid" fabric rectangle to make a square. Press the seam allowance toward the "solid" fabric. The square should measure 8½" in all directions. If it does not, adjust your stitching and pressing methods. Make 48 squares like this.
- 2. Draw a diagonal line on the wrong side of each Fabric B 2½" square. Referring to Diagram 1, place a marked square on a pieced 8½" square with right sides together, aligning raw edges at the corner. Stitch on the drawn line; trim away and discard excess fabric. Press open. Repeat on the opposite corner, watching orientation of the sewing. Repeat on the remaining corners (Diagram 2). Make a total of 48 blocks.

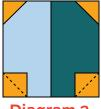
Patio Stones Quilt


- 3. Referring to the Quilt Diagram, arrange 6 blocks in each of 8 horizontal rows, turning blocks as shown so odd-numbered rows have "solid" fabric rectangles on the right side of the blocks. In even-numbered rows, the "solid" fabric is on the left side of each block. Join the blocks to make 8 rows. Join the rows.
- 4. Sew long Fabric B borders to the sides. Sew short Fabric B borders to the top and bottom. Repeat to add the Fabric C borders.

Finishing the Quilt

5. Layer the quilt with batting and backing and baste. Quilt in the ditch around borders and block patches. Quilt around the printed motifs in the blocks and outer border. Bind to finish the quilt.

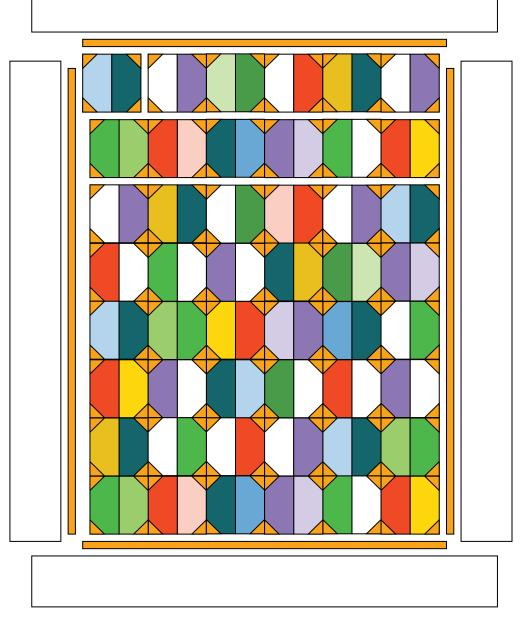






Make 48






Quilt Diagram

The Very Hungry Caterpillar

FABRICS © ERIC CARLE LLC





 \star Asterisk indicates fabric used in quilt pattern. Fabrics shown are 10% of actual size.



flannel: F3474-M


Free Pattern Download Available

1384 Broadway New York, NY 10018 Tel. (800) 223-5678 • andoverfabrics.com

The Very Hungry Caterpillar

FABRICS © ERIC CARLE LLC





*Asterisk indicates fabric used in quilt pattern. Fabrics shown are 10% of actual size.



